
Communication Modules Factory Reset Guide


 Switch off power supply of the module using breaker. On the picture below breaker marked "24V" is switched off. Check that LED on power supply is off.




2. Remove device top using a screwdriver.



3. For factory reset press and hold "Reset" button and turn on power supply using breaker at the same time.





4. Factory reset succeeded if LED is lighted up.

